



ANNUAL ASSESSMENT OF THE WORLD VINE AND WINE SECTOR IN 2023

Introduction

This report has been prepared by the Statistics Department of the International Organisation of Vine and Wine (OIV).

This annual statistical report provides data on the state of the world vine and wine sector in 2023. It presents an overview of global and key country information on vines, grapes, and wine.

The sections of this report focus on production, consumption, and international trade, and provide data visualisations on the development of the grape and wine sector up to 2023.

The data published in this report have been harmonised with those available to the United Nations Food and Agriculture Organization(FAO) and have been derived from a variety of sources.

In hierarchical order of importance these sources are:

- questionnaires completed by OIV Member States
- European Commission
- other official public sources, such as national statistical agencies



kha: thousands of hectares

mha: millions of hectares

kt: thousand of tonnes

mt: millions of tonnes

khl: thousand of hectoliters

mhl: millions of hectoliters

bn: billion

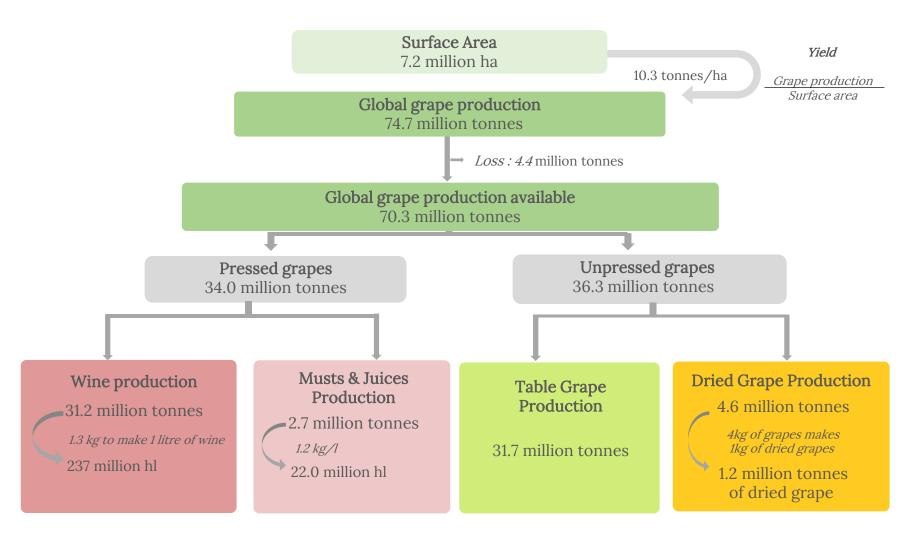
€: euro

Contents

- I. Global Grapes Balance Sheet
- II. Area under vines
- III. Fresh grape production and international trade
- IV. Table grape production and consumption
- V. Dried grape production, consumption, and international trade
- VI. Wine production, consumption, and international trade

GLOBAL GRAPE BALANCE SHEET

Global Grapes Balance Sheet 2023

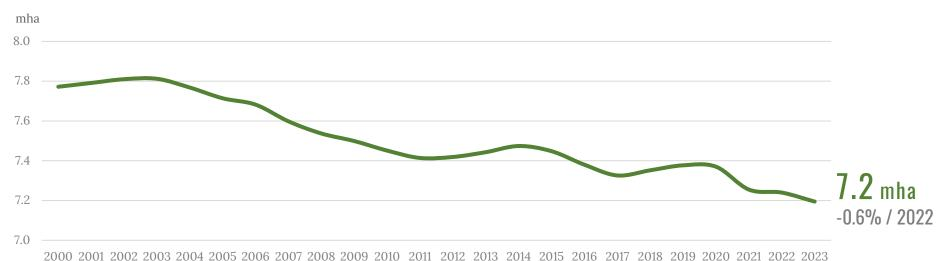


AREA UNDER VINES

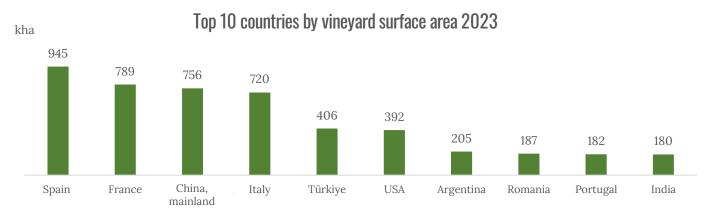
Area under Vines

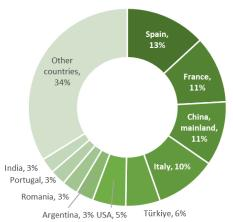
Vineyards destined for the production of all types of grapes, including both bearing and non-bearing areas

Evolution of world area under vines 2000-2023











FRESH GRAPE

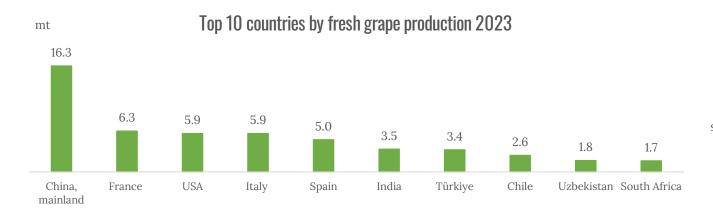
Fresh Grape Production

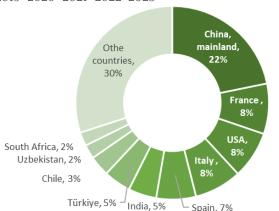
Fresh grape production refers to grapes for all kinds of uses such as table grapes, dried grapes, and wine grapes

Evolution of world fresh grape production 2000-2023



2000 2001 2002 2003 2004 2005 2006 2007 2008 2009 2010 2011 2012 2013 2014 2015 2016 2017 2018 2019 2020 2021 2022 2023





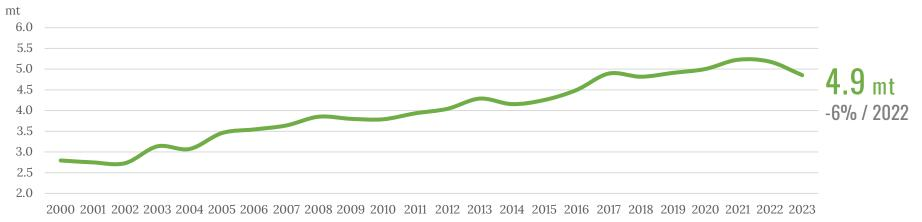




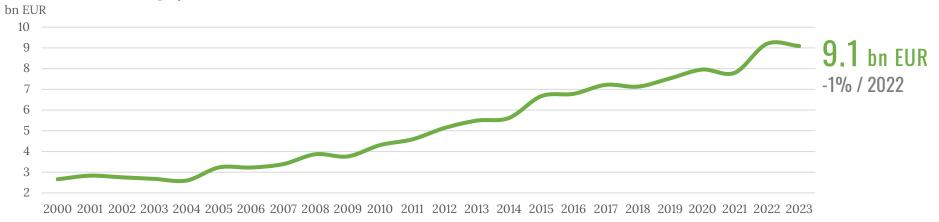
International Trade in Fresh Grape

International trade of fresh grape refers to the import/export of HS code 080610

Evolution of world fresh grape trade in volume 2000-2023



Evolution of world fresh grape trade in value 2000-2023

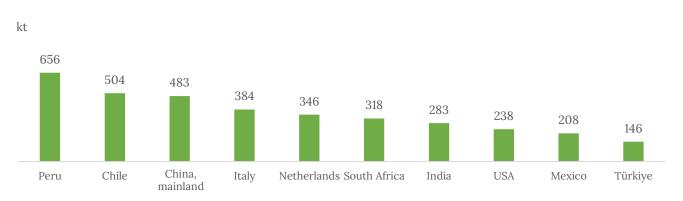


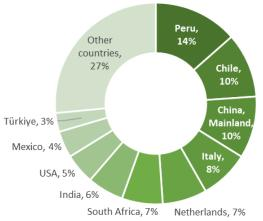


International Trade in Fresh Grape

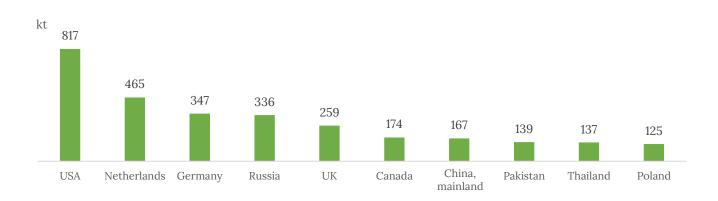
International trade of fresh grape refers to the import/export of HS code 080610

Top 10 countries by fresh grape exports volume 2023





Top 10 countries by fresh grape imports volume 2023



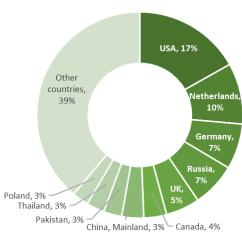


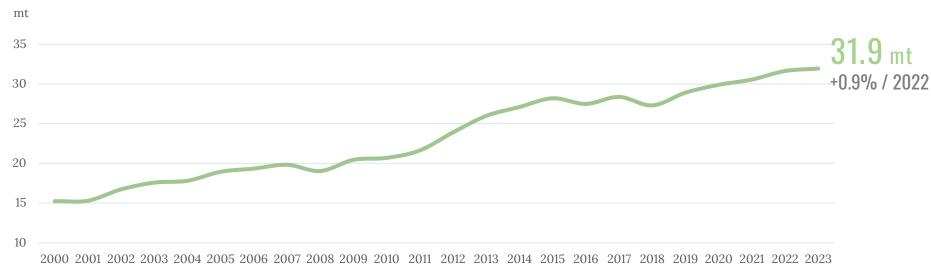


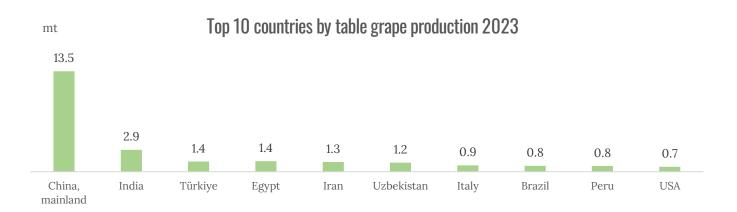
TABLE GRAPE

Table Grape Production

Table grape refers to fresh grape destined for direct human consumption

Evolution of world table grape production 2000-2023





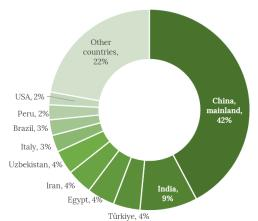
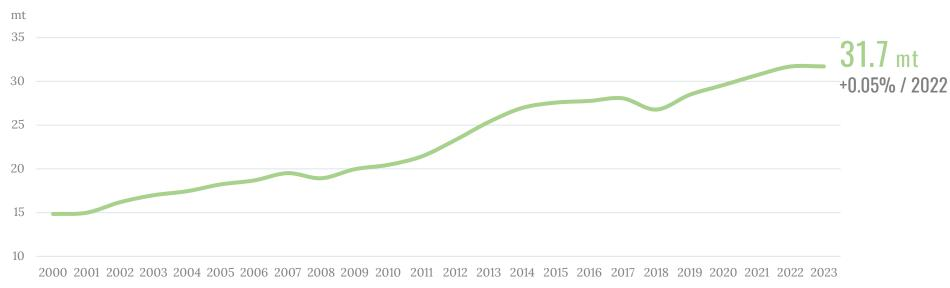


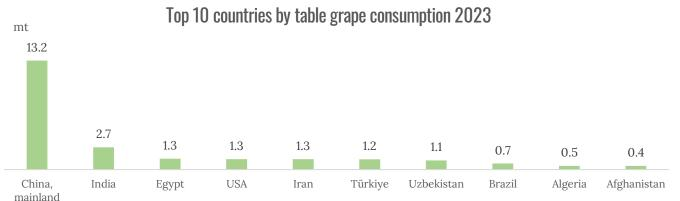


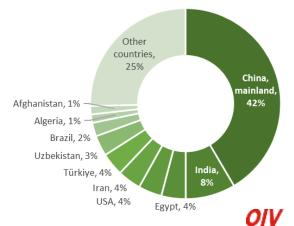
Table Grape Consumption

Table grape refers to fresh grape destined for direct human consumption

Evolution of world table grape consumption 2000-2023





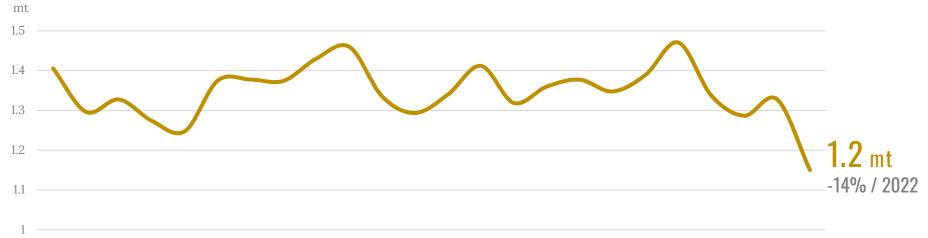


DRIED GRAPE

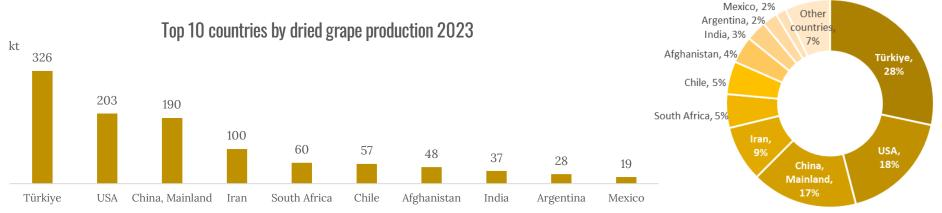


Dried grape is the ripe fruit of the vine which has been brought to a state of dehydration or desiccation

Evolution of global dried grape production 2000-2023



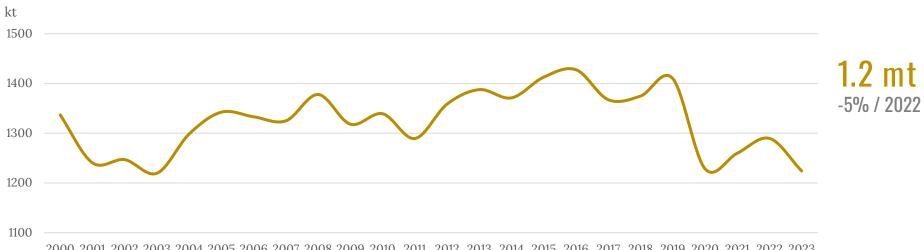
2000 2001 2002 2003 2004 2005 2006 2007 2008 2009 2010 2011 2012 2013 2014 2015 2016 2017 2018 2019 2020 2021 2022 2023



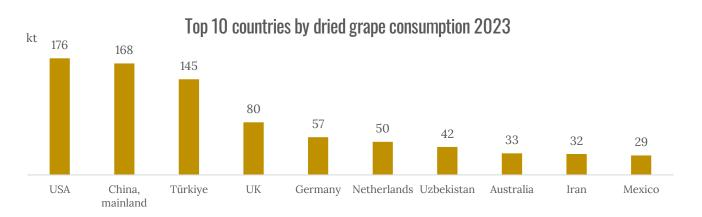
Dried Grape Consumption

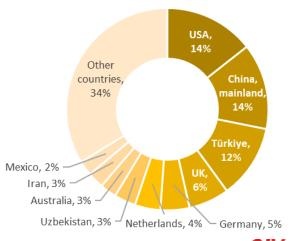
Dried grape is the ripe fruit of the vine which has been brought to a state of dehydration or desiccation

Evolution of world dried grape consumption 2000-2023







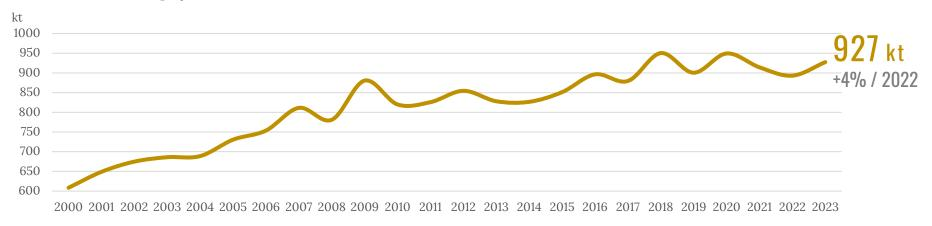




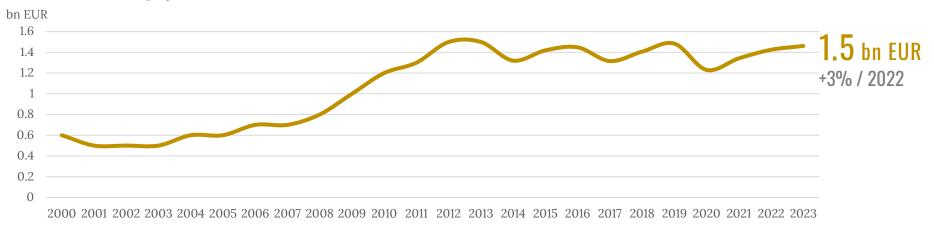
International Trade in Dried Grape

International trade of dried grape refers to the import/export HS code 080620

Evolution of world dried grape trade in volume 2000-2023



Evolution of world dried grape trade in value 2000-2023

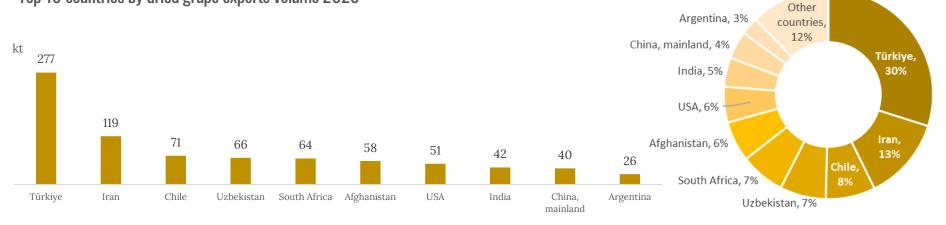




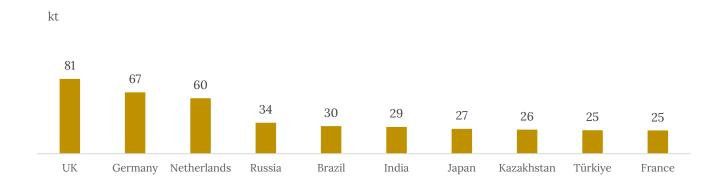
International Trade in Dried Grape

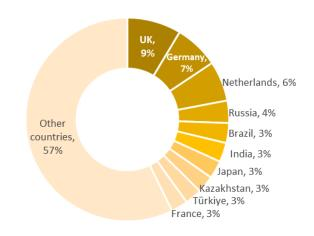
International trade of dried grape refers to the import/export HS code 080620





Top 10 countries by dried grape imports volume 2023





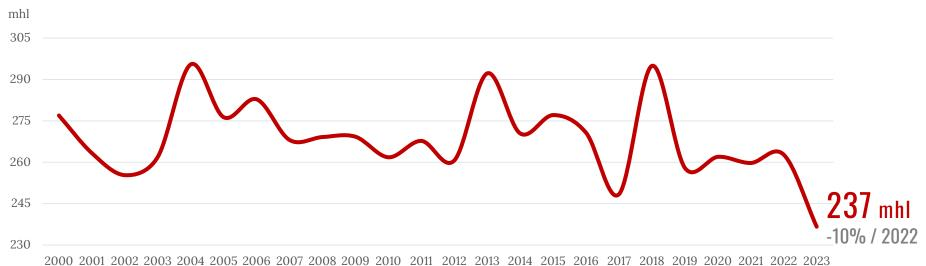


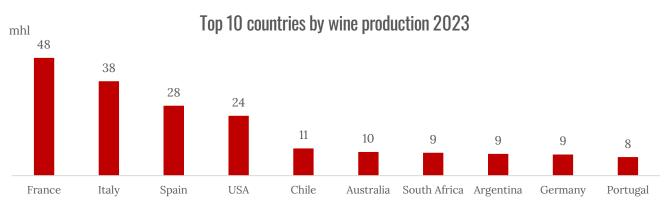


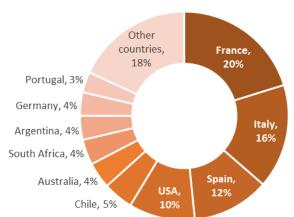
Wine Production

Wine production refers to the production of wine excluding musts and juices

Evolution of global wine production 2000-2023



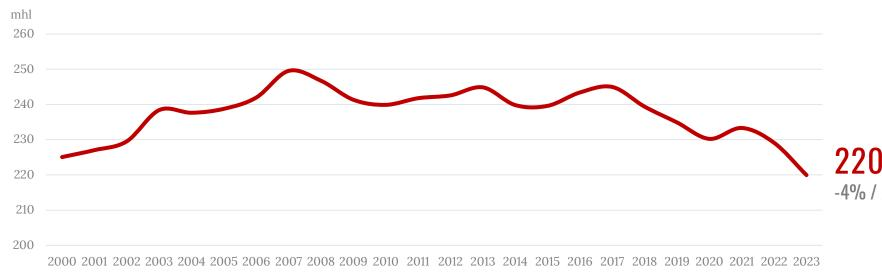


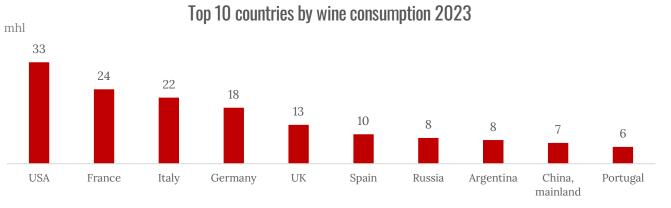


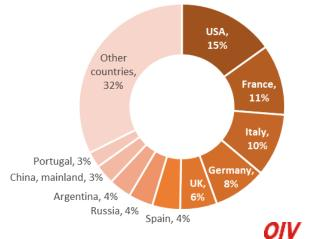


Wine consumption refers to the consumption of wine, including still, sparkling, and special wines

Evolution of global wine consumption 2000-2023



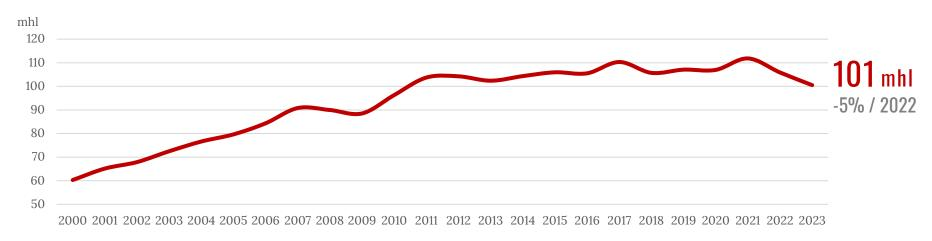




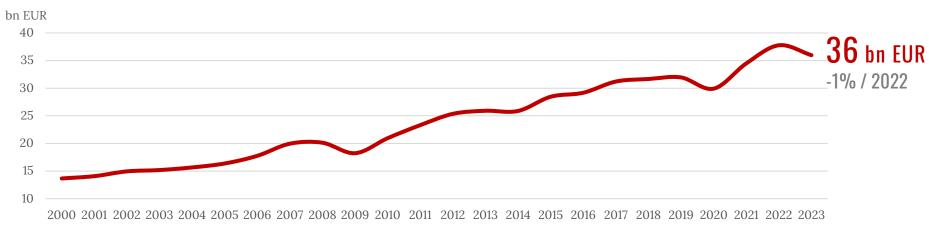
International Trade in Wine

International trade of wine refers to import/export of wine, including still, sparkling, and bulk wine as well as Bag-in-Box (HS code 2204)

Evolution of world wine trade in volume 2000-2023



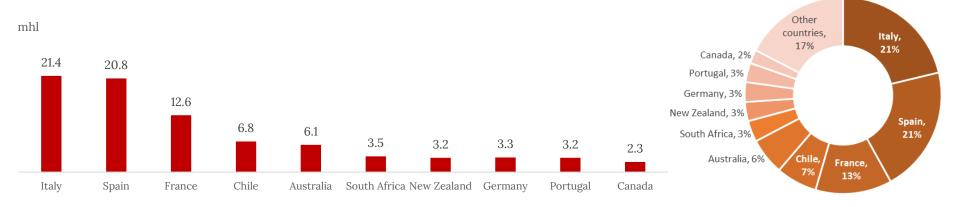
Evolution of world wine trade in value 2000-2023



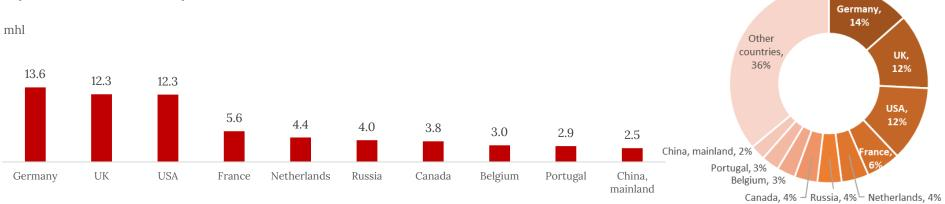
International Trade in Wine

International trade of wine refers to import/export of wine, including still, sparkling, and bulk wine as well as Bag-in-Box (HS code 2204)

Top 10 countries by wine exports volume 2023



Top 10 countries by wine imports volume 2023







Readers are welcome to use the information provided in the following pages but are requested to cite OIV as the source.

For technical inquiries please contact:

stats@oiv.int

data@oiv.int

For media inquiries please contact:

press@oiv.int