

OIV Press Conference 20 April 2023



Topics

State of the world vine and wine sector in 2022

- Vineyard Surface Area
- Wine Production
- Wine Consumption
- International Trade of Wine

First Estimates Southern Hemisphere Wine Production in 2023

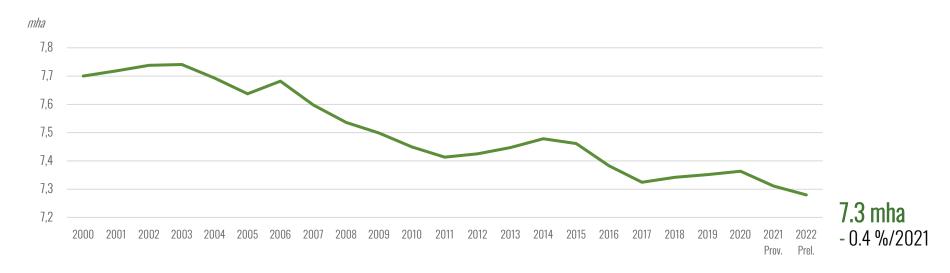
Main Wine Sector Challenges: Looking Ahead



Vineyard Surface Area



Evolution of world vineyard surface area



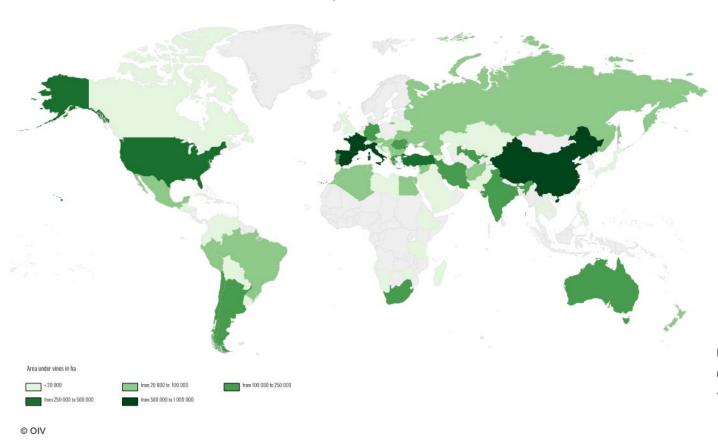
The world area under vines, corresponding to the total surface area planted with vines for all purposes (wine, table grapes and raisins), including young vines not yet in production, is estimated at 7.3 mha in 2022.

The world vineyard has **stabilised since 2017**, mainly due to the slow down of the Chinese vineyard's growth and the implementation of the system of new planting authorisation in the **EU**, which stands for the eight consecutive year at **3.3 mha**. The current stabilisation, however, hides **heterogeneous evolutions in different regions of the world**.



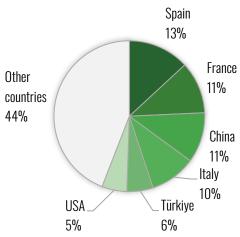
Vineyard Surface Area

World vineyard distribution in 2022



In 2022 there are **93 vine growing countries** at world level. **Top 6** countries represent **56 %** of the world vineyard surface area.

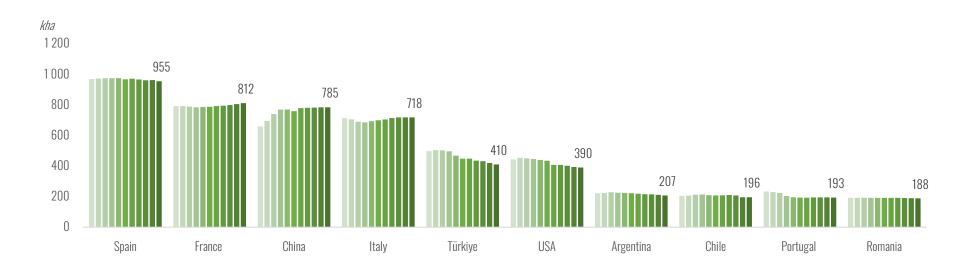
Breakdown of vineyard surface area in 2022

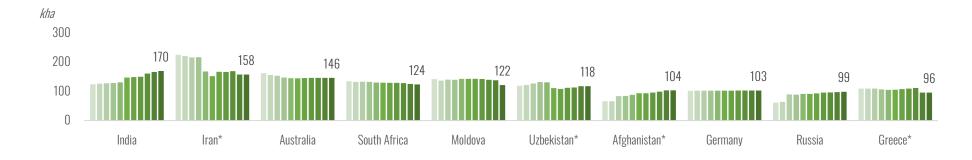






Major vine-growing countries by surface area, 2012-2022





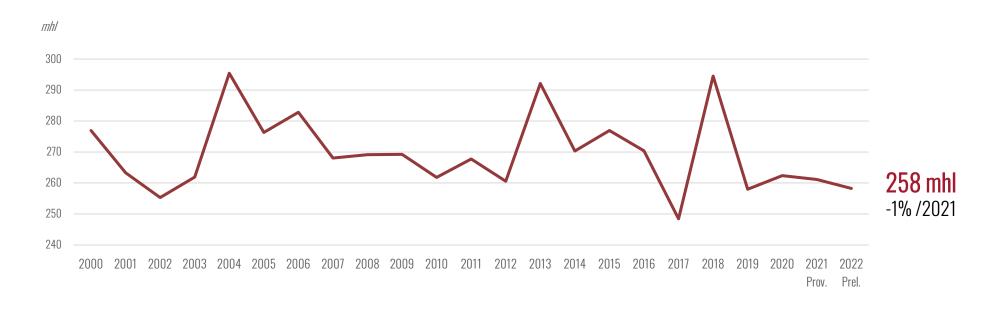
^{*}Carried over from latest available data



Wine production

Wine Production

Evolution of world wine production



In 2022 world wine production, excluding juices and musts, is estimated at 258 mhl, marking a decrease of almost 3 mhl (-1%), compared to 2021. This is due to higher-than-expected harvest volume in Europe despite the drought and heat waves during spring and summer, and average production level recorded in the Southern Hemisphere.

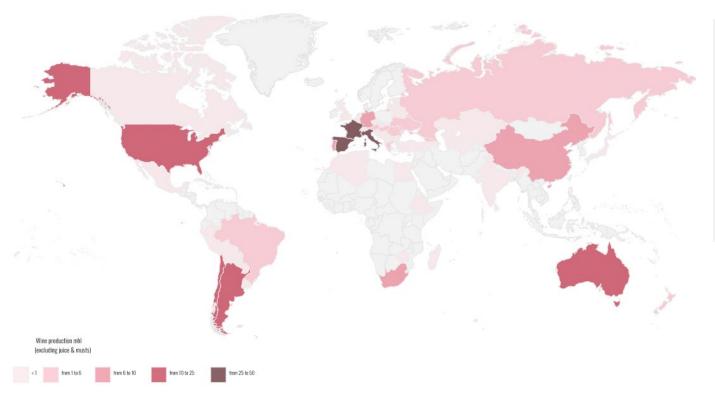
Overall, the 2022 global wine production volume can be considered, for the fourth consecutive year, slightly below its 20-year average



© OIV

Wine Production

World wine production distribution in 2022



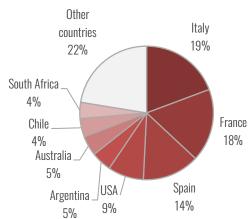
In 2022, there are **85 wine-producing countries** in the world.

Three countries - Italy, France and Spain - account for more than half of the world production.

Top 8 wine producing countries account for **78% of the total wine produced** in 2021.

EU: 161 mhl in 2022 (+4%/2021), accounting for 62% of the world total

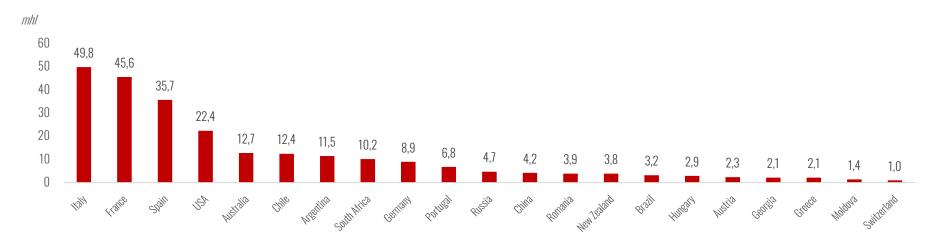
Breakdown of wine production in 2022







Main wine producing countries in 2022



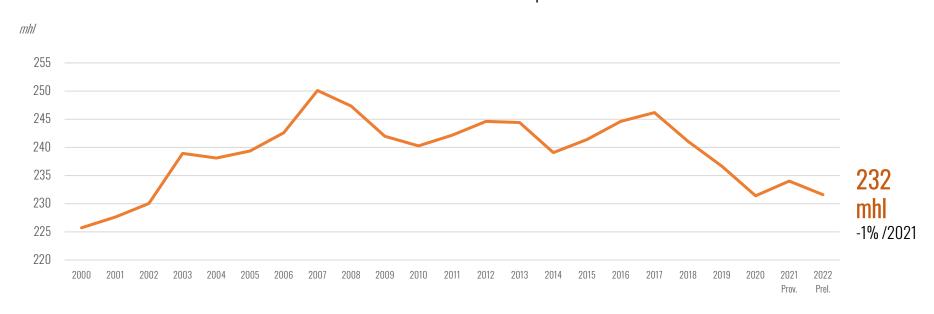




Wine Consumption



Evolution of world wine consumption



World wine consumption in 2022 is estimated at 232 mhl, marking a decrease of 1% compared to 2021.

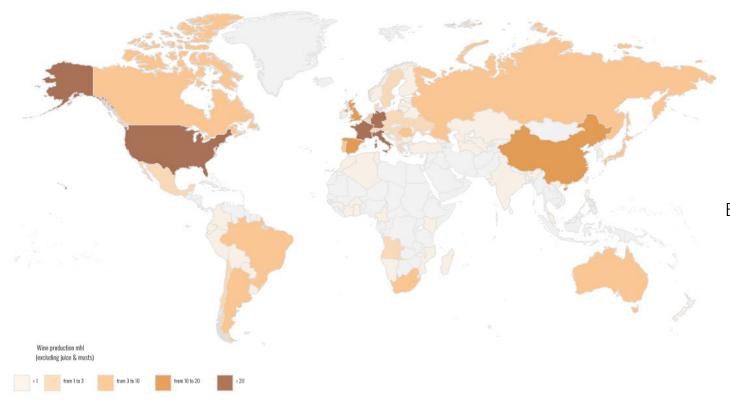
The negative trend started in 2018 can be mainly attributed to the **decline in China's consumption**, which has lost on average 2 mhl per year since 2018. This downward trend was accentuated in 2020 by the **Covid-19 pandemic**, which brought a **depressing effect on many large wine markets**. In 2022, the **energy crisis** and **disruptions in global supply chains** led to higher production and distribution costs, which resulted in **higher wine prices**. and high levels of **inflation hit the purchasing power of consumers**. In this context, **wine consumption behaviours at country level are quite heterogenous** across geographical regions.



© OIV

Wine Consumption

World wine consumption distribution in 2022



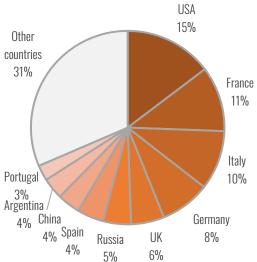
In 2022, there are **200 wine-consuming countries** in the world.

Top 5 countries account for half of the world wine consumption.

Top 10 countries represent more than two thirds.

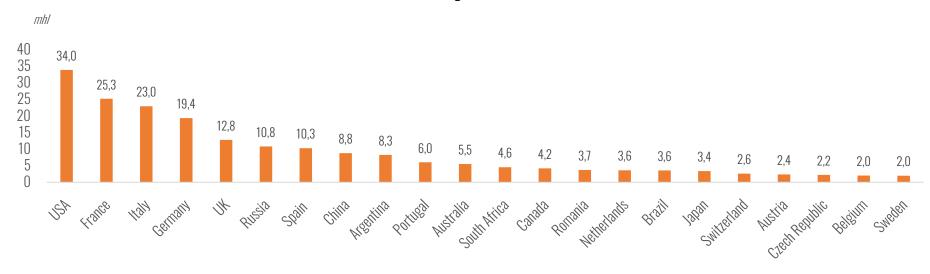
EU: 111 mhl of wine consumed in 2022 (-2% / 2021), representing 48% of the world consumption.

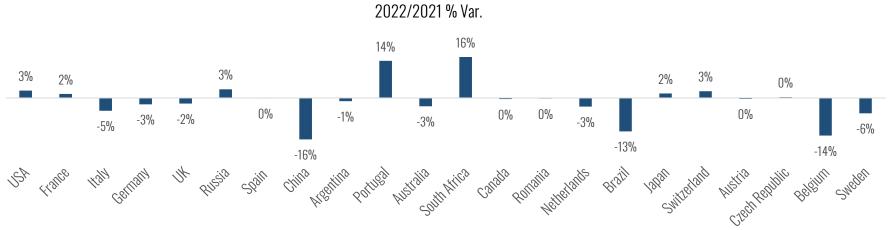
Breakdown of wine consumption in 2022






Main wine consuming countries in 2022

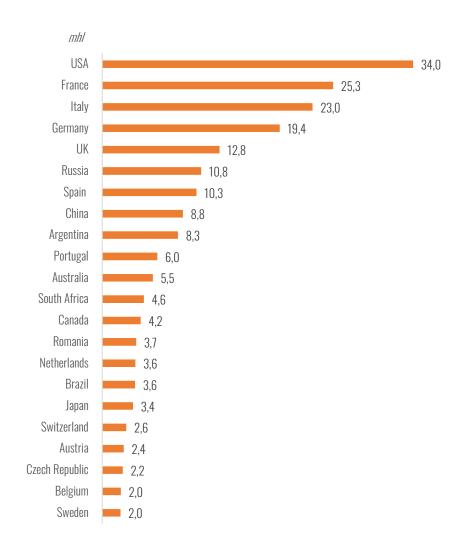






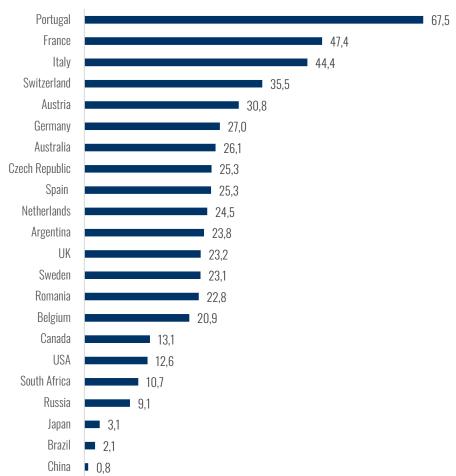
Wine Consumption

Top countries* by total consumption in 2022



Consumption per capita +15 in top consuming* countries in 2022

I/ capita



^{*}Countries with 2022 wine consumption above 2 mhl

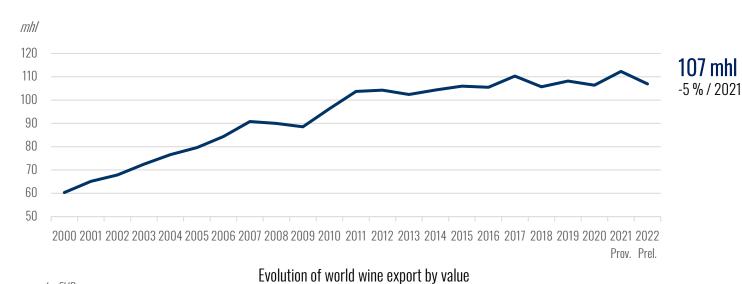




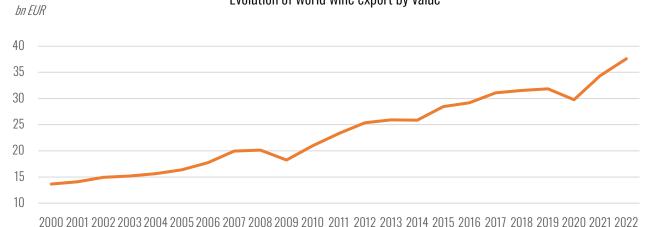
International Trade of Wine



Evolution of world wine export by volume



With a volume of 107 mhl, world wine exports in 2022 have decreased by 5% compared to 2021, which was record-high volume ever

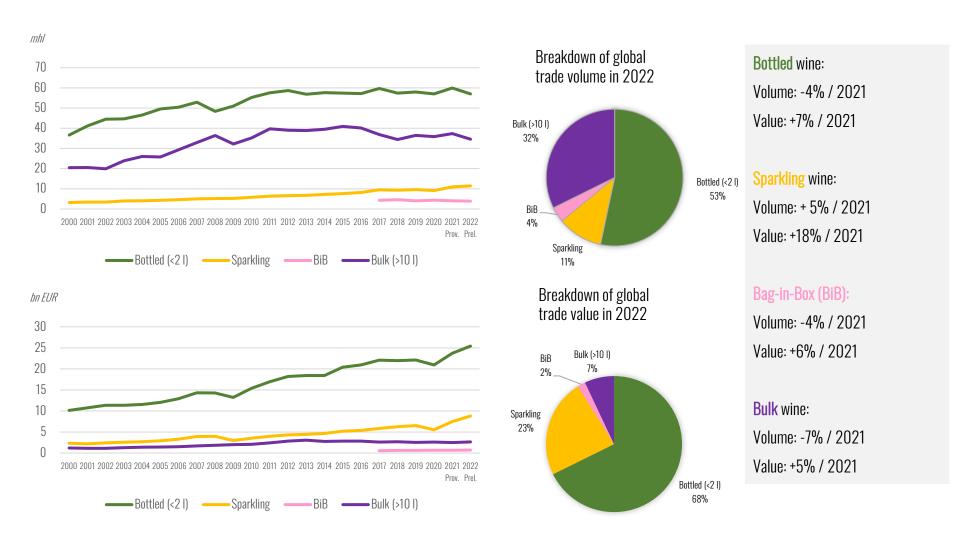


37.6 bn EUR +9% / 2021

Prov. Prel.

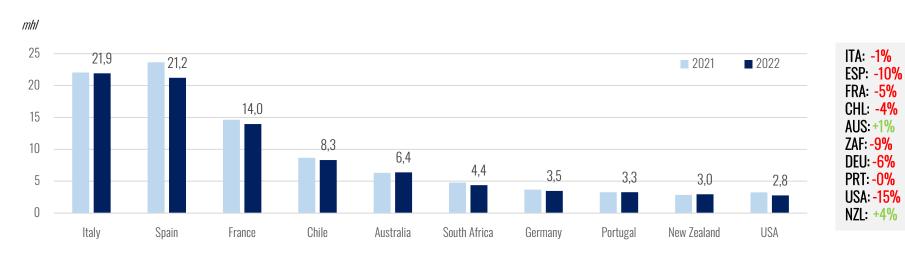
World wine exports in 2022 is record-high and increased by 9% compared to 2021 due to a sharp rise in average export prices in all major wine exporting countries

International Trade of Wine

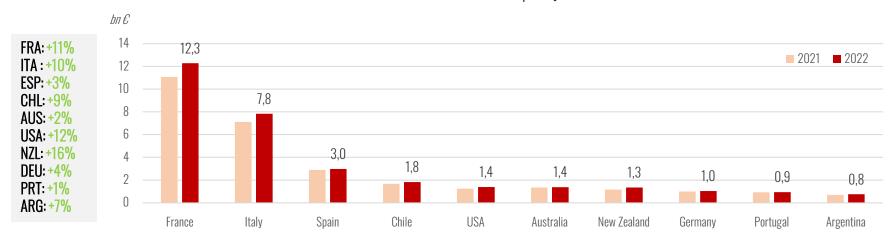




Top 10 by volume

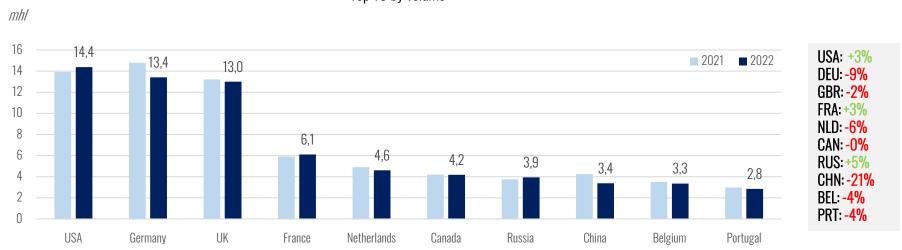


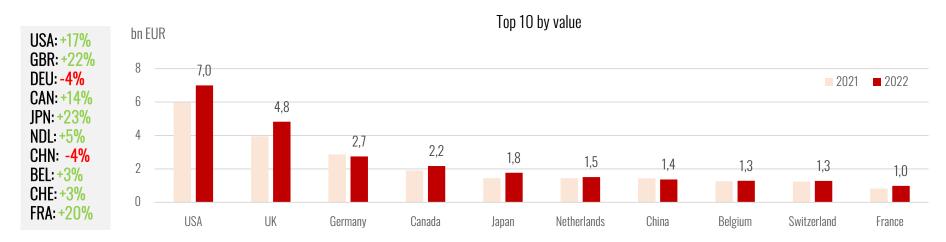
Top 10 by value





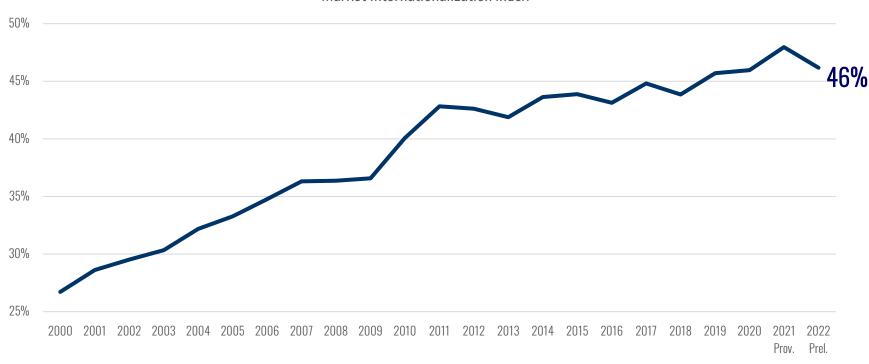
Top 10 by volume





Market Internationalisation Index

Market internationalization index



The wine **market internationalisation index** is constructed as the ratio between the volumes of world wine exports and world wine consumption.

In 2022, the wine market internationalisation index is at 46%, meaning that on average in 2022, of every 2 bottles of wine consumed in the world about 1 has crossed (at least) one border, that is **46% of the wine consumed in the world is imported wine.**



Wine Production in the Southern Hemisphere in 2023

First Estimates

Southern Hemisphere Wine Production 2023

	Prov. 2022	Prel. 2023	Trend 2023	% Var. 23-22	Trend 2000-2023
Argentina	11 451	9 046		-21.0%	
Australia	12 745	11 077		-13.1%	
Brazil	3 200	2 250		-29.7%	
Chile	12 444	12 605		1.3%	
New Zealand	3 830	2980		-22.2%	
South Africa	10 155	9 546		-6.0%	

